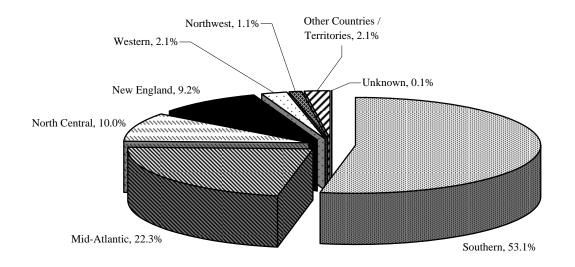
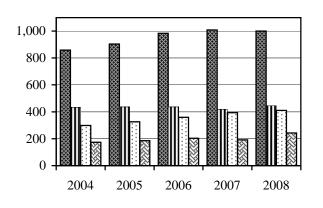
Region	2004	%	2005	%	2006	%	2007	%	2008	%
Southern	2,362	57.2%	2,411	56.6%	2,350	54.2%	2,388	54.1%	2,377	53.1%
Mid-Atlantic	859	20.8%	904	21.2%	984	22.7%	1,007	22.8%	1,000	22.3%
North Central	434	10.5%	436	10.2%	436	10.1%	418	9.5%	446	10.0%
New England	299	7.2%	326	7.6%	359	8.3%	394	8.9%	410	9.2%
Western	67	1.6%	78	1.8%	84	1.9%	87	2.0%	96	2.1%
Northwest	39	0.9%	39	0.9%	43	1.0%	42	1.0%	50	1.1%
Other Countries / Territories	52	1.3%	67	1.6%	76	1.8%	75	1.7%	94	2.1%
Unknown	16	0.4%	2	0.0%	0	0.0%	1	0.0%	3	0.1%
Total	4,128		4,263		4,332		4,412		4,476	

## Undergraduate Geographical Distribution by Region, Fall 2004-2008

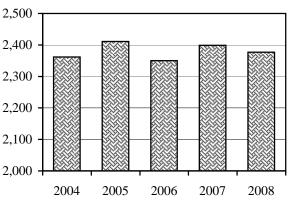
## Undergraduate Geographical Distribution by Region, (%) Fall 2008



## **Undergraduate Geographical Distribution by Region, Fall 2004-2008**



Mid-Atlantic III North Central II New England Other



Southern 🛛