

Office of Research and Sponsored Programs 2020 Summary Report



WAKE FOREST

Funding Highlights

In FY20, Wake Forest University researchers received grants totaling more than \$14 million from external sponsors, not including fellowship support for scholarship in the social sciences and humanities. In addition, faculty and staff submitted 135 proposals, requesting nearly \$47 million.

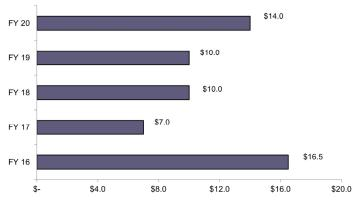
Awards from federal sources accounted for 86% of all funding. This year, total awards received included \$3.4 million of CARES Act funding from the US Department of Education. The National Institutes of Health continued to be WFU's top research sponsor, providing 40% of the total funding.

During FY20, the following faculty and staff received their first grants at WFU:

Grey Ballard, Computer Science Saami Yazdani, Engineering Kyana Young, Engineering Jason Fanning, Health & Exercise Science Tanisha Ramachandra, Religion Stan Meiburg, Graduate School, Sustainability Program

The statistics that follow summarize Reynolda campus sponsored research activity for FY20. These graphs include funding processed through the Office of Research and Sponsored Programs and not gifts or fellowship awards made to individual faculty. Awards represent authorization to spend as opposed to research expenditures.

AWARDS RECEIVED 2016 - 2020

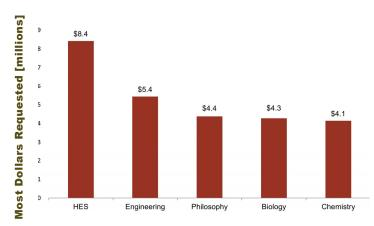


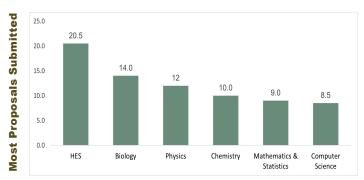
Amount Received [millions]



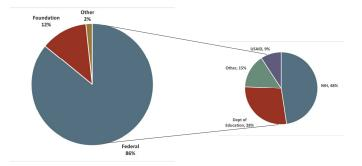
PROPOSALS BY YEAR 2016 - 2020

2020 | ORSP | Wake Forest University





FUNDING SOURCES



Awards	Amount		New Amount		
			Awards		
2	\$:	3,404,708	2	\$3	3,404,708
22	\$.	3,404,288	4.5	\$	643,219
4	\$	1,785,435	2	\$1	,751,486
5.5	\$	1,315,587	4	\$	611,382
13	\$	886,342	4.5	\$	524,256
1.5	\$	673,196	0.5	\$	323,583
1	\$	630,089	0.5	\$	72,589
3.5	\$	619,188	2.5	\$	603,188
1.5	\$	376,181	1	\$	339,264
1	\$	272,682	1	\$	272,682
2.5	\$	182,980	1.5	\$	168,756
3	\$	123,003	1	\$	39,516
2.5	\$	92,887	1	\$	29,100
1	\$	73,767	1	\$	73,767
1	\$	49,989	1	\$	49,989
1	\$	33,714	0.5	\$	16,857
1	\$	33,714	0.5	\$	16,857
2	\$	27,966	2	\$	27,966
2	\$	27,205	1	\$	15,151
1.5	\$	20,348	0.5	\$	7,500
1	\$	20,000	1	\$	20,000
1	\$	20,000	1	\$	20,000
1	\$	19,381	1	\$	19,381
0.5	\$	7,500	0.5	\$	7,500
1	\$	5,000	1	\$	5,000
	2 22 4 5.5 13 1.5 1 3.5 1.5 1 2.5 3 2.5 1 1 1 1 2 2 1.5 1 1 1 1 2 2 1.5 1 1 1 1 1 2 2 1.5 1 1 1 1 1 1 1 1 1 1 1 1 1	2 \$: 22 \$: 4 \$ 5.5 \$ 13 \$ 1.5 \$ 1 \$ 1.5 \$ 1.5 \$ 1.5 \$ 1.5 \$ 1.5 \$ 2.5 \$ 3 \$ 2.5 \$ 1 \$ 1 \$ 1 \$ 1 \$ 1 \$ 1 \$ 1 \$ 1.5 \$ 1 \$ 1.5 \$ 1.5 \$ 1 \$ 1.5 \$ 1 \$ 1.5 \$ 1 \$ 1.5 \$ 1 \$ 1.5 \$ 1.5 \$ 1.5 \$ 1.5 \$ 1.5	2 \$ 3,404,708 22 \$ 3,404,288 4 \$ 1,785,435 5.5 \$ 1,315,587 13 \$ 886,342 1.5 \$ 673,196 1 \$ 673,089 3.5 \$ 191,88 1.5 \$ 123,003 2.5 \$ 182,980 3 \$ 123,003 2.5 \$ 182,980 3 \$ 123,003 2.5 \$ 182,980 3 \$ 123,003 2.5 \$ 272,682 1 \$ 273,767 1 \$ 273,767 1 \$ 273,767 1 \$ 273,767 1 \$ 27,205 1.5 \$ 27,205 1.5 \$ 20,348 1 \$ 20,000 1.5 \$ 20,000 1 \$ 19,381 0.5 \$ 7,500	Awards2\$ 3,404,708222\$ 3,404,2884.54\$ 1,785,43525.5\$ 1,315,587413\$ 886,3424.51.5\$ 673,1960.51\$ 630,0890.51\$ 630,0890.51.5\$ 619,1882.51.5\$ 182,9801.53\$ 123,00312.5\$ 92,88711\$ 73,76711\$ 33,7140.51\$ 33,7140.52\$ 27,20511.5\$ 20,3480.51\$ 20,00011.5\$ 20,00011\$ 19,38110.5\$ 7,5000.5	Awards2\$ 3,404,7082\$ 322\$ 3,404,2884.5\$4\$ 1,785,4352\$ 15.5\$ 1,315,5874\$13\$ 886,3424.5\$1.5\$ 673,1960.5\$1\$ 630,0890.5\$1.5\$ 619,1882.5\$1.5\$ 182,9801.5\$2.5\$ 182,9801.5\$3\$ 123,0031\$2.5\$ 92,8871\$1\$ 73,7671\$1\$ 33,7140.5\$1\$ 33,7140.5\$1\$ 20,0001\$1.5\$ 20,3480.5\$1\$ 19,3811\$1\$ 19,3811\$1\$ 19,3811\$

PROPOSALS BY DEPARTMENT

2020 | ORSP | Wake Forest University



Office of Research and Sponsored Programs PO Box 7528 Winston-Salem, NC 27109-7528 336.758.5888 http://research.wfu.edu/rsp/